VEHICLE DISMANTLING MANUAL

2005



CTS



GMP/06-D1-ELV

Cautions

Provide additional support when a vehicle is on a hoist in the following ways:

- Before removing parts, support the opposite end. This helps prevent the vehicle from slipping off.
- Before removing major components, chain the vehicle frame to the hoist pads at the same end as the removal. This helps avoid a tip-off.

Disconnect the battery prior to fluid removal and dismantling in order to reduce risk of fire and personal injury.

Always wear safety goggles when working with fuel in order to protect the eyes from splash.

Gasoline or gasoline vapors are highly flammable. A fire could occur if an ignition source is present. Never drain or store gasoline or diesel fuel in an open container, due to the possibility of fire or explosion. Have a dry chemical (Class B) fire extinguisher nearby.

Relieve the fuel system pressure before dismantling fuel system components in order to reduce the risk of fire and personal injury.

Drain the fuel from the complete system, including injector nozzle(s), the fuel pump, all fuel pipes, and the fuel tank. Draining the fuel will reduce the risk of fire and personal injury.

Provide proper ventilation when working with fuel in enclosed areas where fuel vapors can collect. The lack of adequate ventilation may result in personal injury.

This vehicle has a Supplemental Inflatable Restraint (SIR), "airbag" system. When performing disassembly on or near the SIR components or the SIR wiring, refer to cautions below. Failure to follow the cautions could cause airbag deployment or personal injury.

- Be careful when handling a SIR sensor. Do not strike or jolt a SIR sensor.
- Do not carry the inflator module by the wires or connector on the inflator module.
- Make sure the airbag opening points away from you.
- When storing an undeployed inflator module, make sure the airbag opening points away from the surface on which the inflator module rests.
- Provide free space for the airbag to expand in case of an accidental deployment.

Follow all applicable local laws and ordinances while performing procedures and processes related to these activities.

The specifications and designs described herein are believed to be correct as of the time this book was approved for printing.

Table of Contents

<u>Section</u>	Page No.
Introduction	1
Activity Area 0	2
Activity Area 1	4
Activity Area 2	6
Activity Area 3	8
Activity Area 4	10
Activity Area 5	12
Activity Area 6	14
Activity Area 7	16

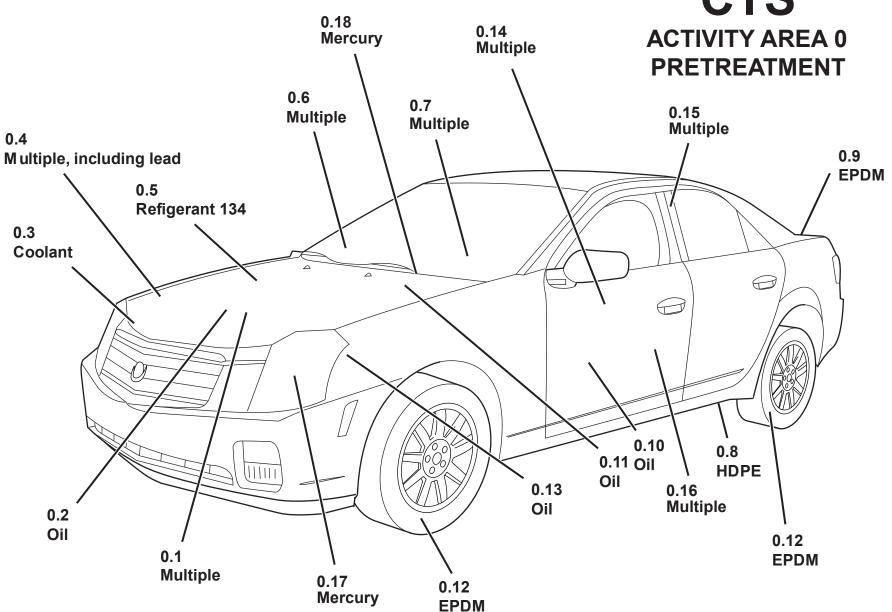
This Page Intentionally Left Blank

INTRODUCTION

This manual contains dismantling data for the following vehicles:

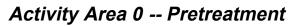
MODEL YEAR	MAKE	MODEL	VARIANT	ENGINE	TRANSMISSION
2006	Cadillac	CTS	Sedan LHD	2.8L	5L40E/6M
2006	Cadillac	CTS	Sedan LHD	3.6L	5L40E/6M
2006	Cadillac	CTS	Sedan RHD	3.6L	5L40E

CTS





2006 Cadillac CTS



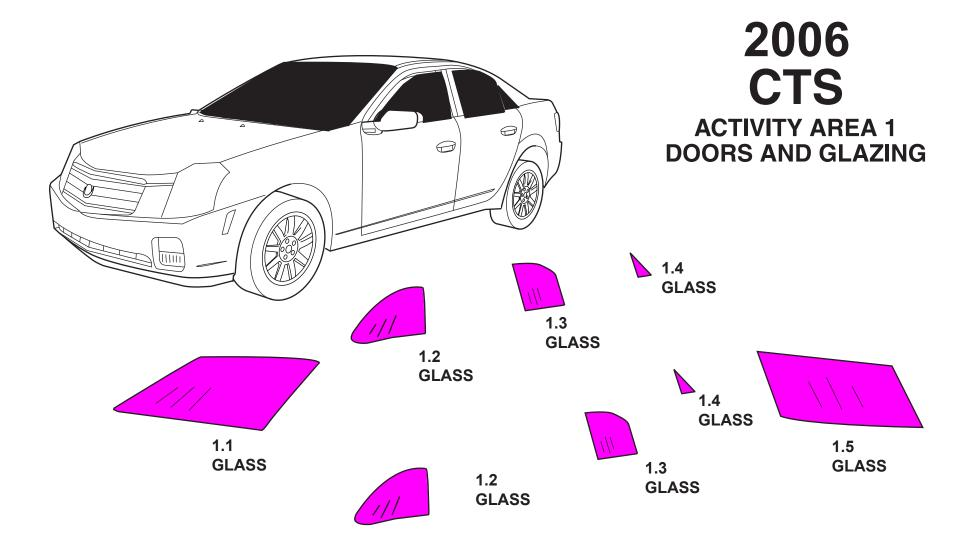


Area: Pretreatment Model: CTS

Activity Ref Area #	Part Name	Material	Qty	Total Volume or Weight
0.1	Engine oil filter	Multiple	1	0.84 kg
0.2	Engine oil	Oil		6.6 L
0.3	Coolant	Coolant		13.12 L
0.4	Battery	Multiple, including lead	1	16.4 kg
0.5	Refrigerant 134A	Refrigerant 134		0.8 kg
0.6	Passenger air bag	Multiple	1	3.77 kg
0.7	Driver side air bag	Multiple	1	1.33 kg
0.8	Fuel tank	HDPE	1	11.0 kg
0.9	Spare tire	EPDM	1	4.62 kg
0.10	Transmission oil	Oil		10.60 L
0.11	Brake fluid	Oil		0.50 L
0.12	Tires	EPDM	4	40 kg
0.13	Steering oil	Oil		1.0 L
0.14	Side air bag	Multiple	2	0.74 kg
0.15	Side curtain air bag	Multiple	2	0.84 kg
0.16	Seatbelt pre-tensioner	Multiple	2	0.62 kg
0.17	H.I.D. Headlamps	Mercury	2	1.1 mg
0.18	Navigation light tube	Mercury	1	>0-5 mg

Information & Comments:

Total Volume or Weight = single part material multiplied by the quantity.







2006 Cadillac CTS

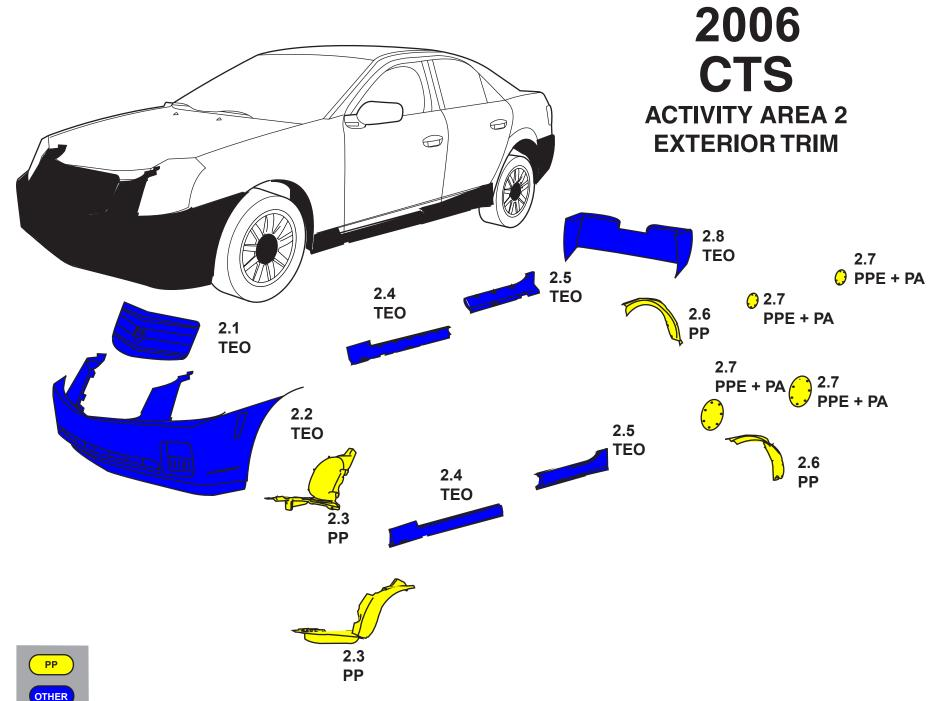




Area: Doors and Glazing Model: CTS

Activity Ref Area #	Part Name	Material	Qty	Total Material Weight (kg)
1.1	Windshield	Glass	1	15.60
1.2	Front door window	Glass	2	6.41
1.3	Rear side door window	Glass	2	4.92
1.4	Rear stationary glass	Glass	2	1.81
1.5	Rear window	Glass	1	9.50

Information & Comments:





2006 Cadillac CTS

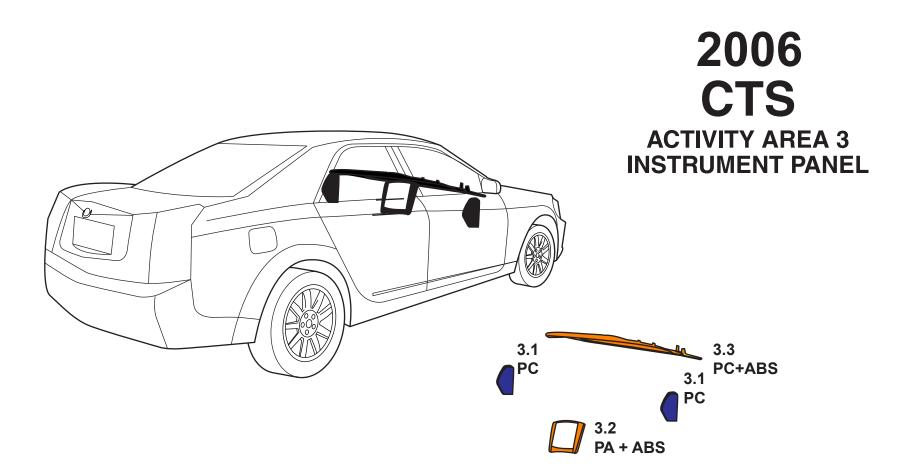


Activity Area 2 -- Exterior Trim

Area: Exterior Trim Model: CTS

Activity Ref Area #	Part Name	Material	Qty	Total Material Weight (kg)
2.1	Grille	TEO	1	0.75
2.2	Front bumper fascia	PP	1	3.16
2.3	Front fender liner, lh, rh	PBT	2	1.41
2.4	Front rocker panel, lh, rh	TEO	2	1.91
2.5	Rear rocker panel, lh, rh	TEO	2	1.26
2.6	Rear fender liner, lh, rh	PP	2	1.06
2.7	Hub cap	PPE+PA	4	1.53
2.8	Rear bumper fascia	TEO	1	3.17

Information & Comments:







2006 Cadillac CTS

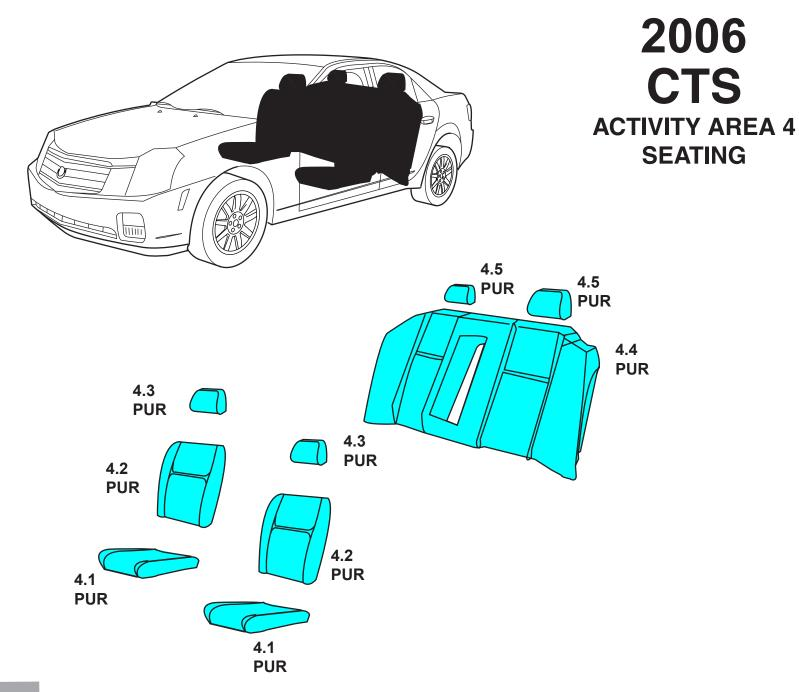


Activity Area 3 -- Instrument Panel

Area: Instrument Panel Model: CTS

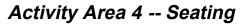
Activity Ref Area #	Part Name	Material	Qty	Total Material Weight (kg)
3.1	Dash end panel	PC	2	0.49
3.2	Radio bezel	PA+ABS	1	0.78
3.3	IP upper trim panel	PC+ABS	1	1.08

Information & Comments:





2006 Cadillac CTS



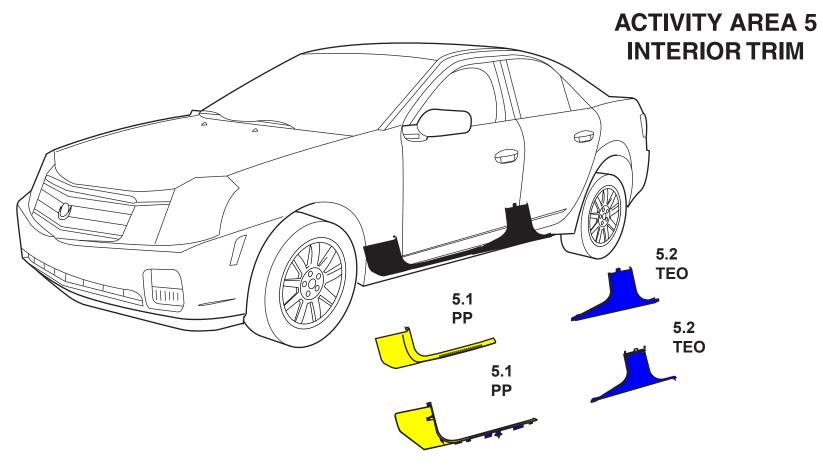


Area: Seating Model: CTS

Activity Ref Area #	Part Name	Material	Qty	Total Material Weight (kg)
4.1	Front seat foam, lower, rh, lh	PUR	2	2.52
4.2	Front seat foam, upper, rh, lh	PUR	2	3.20
4.3	Front seat headrest	PUR	2	0.39
4.4	Rear seat foam, lower	PUR	1	2.96
4.5	Rear seat headrest	PUR	2	0.59

Information & Comments:

CTS







2006 Cadillac CTS

Activity Area 5 -- Interior Trim

Area: Interior Trim Model: CTS

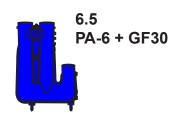
Activity Ref Area #	Part Name	Material	Qty	Total Material Weight (kg)
5.1	Front door sill plate	PP	2	1.91
5.2	B-pillar garnish molding	TEO	2	0.52

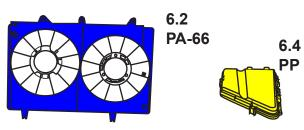
Information & Comments:

2006 CTS ACTIVITY AREA 6 ENGINE COMPARTMENT













2006 Cadillac CTS



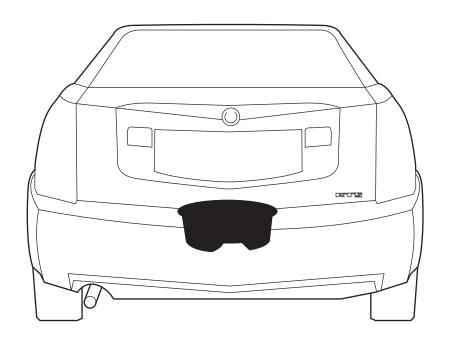
Activity Area 6 -- Engine Compartment

Area: Engine Compartment Model: CTS

Activity Ref Area #	Part Name	Material	Qty	Total Material Weight (kg)
6.1	Air cleaner housing	HDPE	2	2.15
6.2	Radiator shroud	PA-66	1	1.16
6.3	Coolant reservoir	PP	1	0.73
6.4	Fuse block cover	PP	1	0.26
6.5	Resonator	PA-6+GF30	1	1.24

Information & Comments:

2006 CTS ACTIVITY AREA 7 LOAD SPACE









Area: Load Space

Dismantling Manual

2006 Cadillac CTS





Model: CTS

Activity Ref Area #	Part Name	Material	Qty	Total Material Weight (kg)
7.1	Jack storage tray	PP	1	0.58

Information & Comments:

VEHICLE

DISMANTLING MANUAL

2006



